Water Features | Garden Pots and Planters | Statues and Sculptures

Contemporary Copper and Stone Designs

water

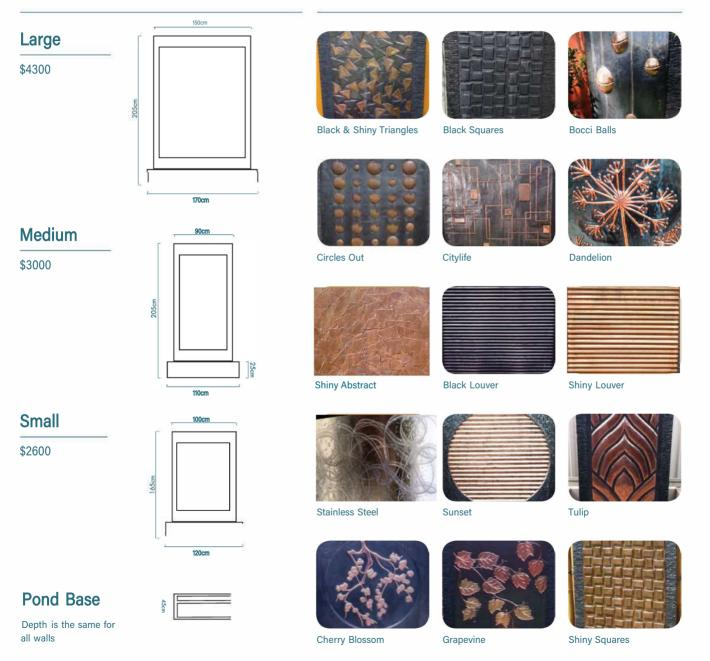
C

Wall Features

Hand crafted from volcanic stone any wall can be designed to your specifications. All wall packages include: stone base, pump, mesh, pebbles Lighting is additional & very highly recommended, this creates an amazing abundance.



Size and Price



Copper Designs

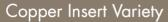
solid base for walls/towers is preferred: concrete slab should be 80mm (deep) or levelled solid crushed rock base with pavers

Call us today for advice on a design to compliment your outdoor area

Tower Water Features

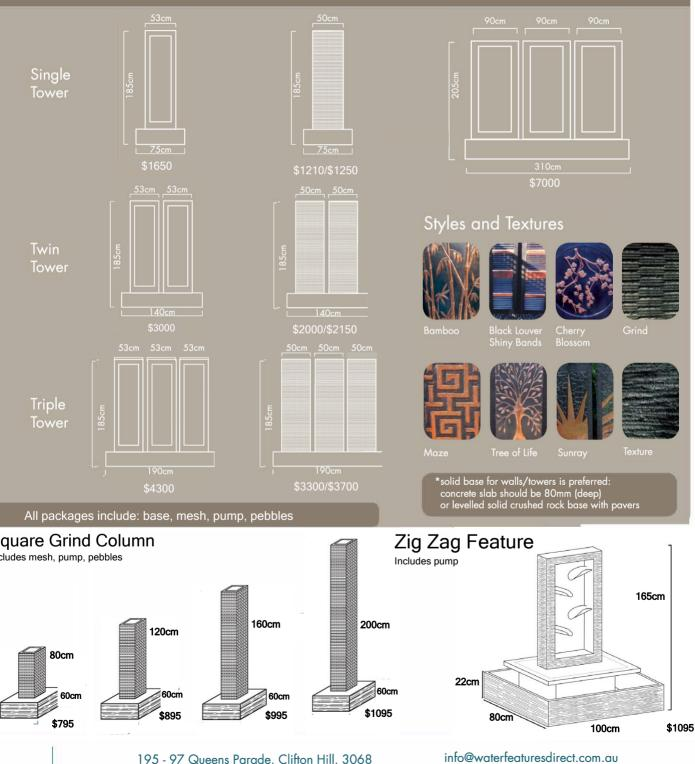
Hand crafted from volcanic stone any copper insert can be designed to your specifications. Lighting is additional and highly recommended as it creates an amazing ambiance.





Texture & Grind Stone

Giant Triple Tower



195 - 97 Queens Parade, Clifton Hill, 3068 (03) 9486 8323

www.waterfeaturesdirect.com.au

Stone Water Packages

Our water packages come in a huge range of styles. Any of the pots or bowls can be converted into an overflowing water feature or a bubbler feature. Call us for advice.



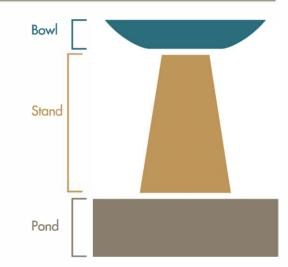






Mix and match your own design! More ideas can be found at: www.waterfeaturesdirect.com.au

Prices are indicative and are subject to change. Please check our website for up to date pricing.





Our most popular water feature packages...

80cm bowl and pond package - \$1856.00 100cm bowl and pond package - \$2365.00 Medium stand and bowl package - \$2165.00 Tall stand and bowl package - \$2265.00 3 Ball package (with poly pond) - \$2249.00 Small Gentong/G-Jar package - \$796.00 Medium Gentong/G-Jar package - \$1475.00 Large Getong/G-Jar package - \$1475.00 XL Gentong/G-Jar package - \$1585.00 XL Gentong/G-Jar package - \$1585.00 Ancient Opium Pot 60cm pond package - \$1296.00 Ancient Cinnamon Pot 90cm pond package - \$2105.00

Price includes install in Metro Melbourne Ask our staff about a customised package today!

Stone Water Components



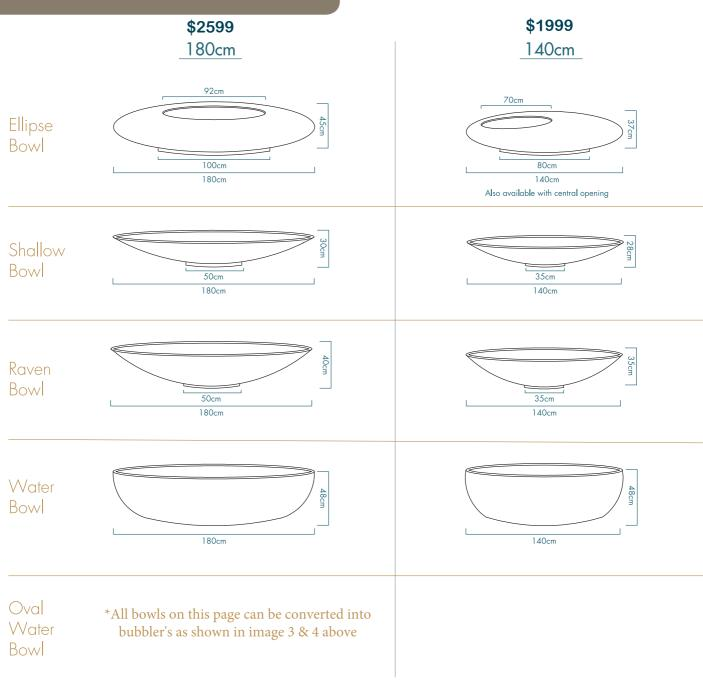
surround can be added to

create a unique finish


Stone ponds are ready to go above ground with a textured charcoal finish



Architectural Bowls



info@waterfeaturesdirect.com.au www.waterfeaturesdirect.com.au





All Architectural Bowls can be used as planters or water feature where water can spill over into a pond or just as a bubbler.

Bubbler Bowls - Simple and Versatile

bubbler features by adding a pump, light and waterproofing - ready to be placed in your garden bed, courtyard or deck.





The Block Spout

Our elegant and contemporary stainless steel Block Spout pairs with our Classic Wok, and can also be used with any of our bowls or ponds to create a simple yet effective feature

Balcony collection



Tall Terrazzo Fountain with ball



Feist Fountain in Blue or Rust



Water Fountain Antique White



Noosa Fountain in Blue or Rust



Short Terrazzo Fountain with ball



Dupont Wall Fountain in Blue or Rust



Stainless Steel Wet Edge and Reflective Ponds



We create custom sized stainless steel wet edge features and reflective ponds ask our staff to find our what's possible for your project today!





Spouts

Our stainless steel spouts come in standard sizes or they can be made to your custom specifications - **perfect for your new pool or water feature project!**

Spout Sizes:

75x100x300mm 100x200x300mm 150x150x300mm 200x200x300mm 100mm Diameterx300mm

Bottom or Back entry available, 19mm diameter connection Custom sizing also available

Shutes can be fitted to any of our bowls to create a beautiful spillover effect. Discuss your options with our staff today.

Shute Sizes:

00mmx100mm - suits 80cm bowls

100mmx150mm - suits 80cm -120cm bowls

Ocm curved - suits 100cm-140cm bowls

25cm curved - suits 120cm -140cm bowls

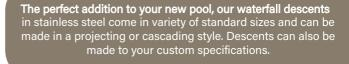
50cm curved - suits 180cm bowls







Waterfall Descents





Waterfall Descent Sizes:

300mm Length 600mm Length 900mm Length 1225mm Length 1500mm Length

Projecting or Cascading effect Bottom or Back entry available, 19mm diameter connection Custom sizing also available



Shutes

Stone Products



Gentong

in Charcoal or Natural Small W50cm x H40cm Medium W60cm x H50cm Large W70cm x H60cm XLarge W70cm x H80cm XXLarge W110cm x H68cm XXXLarge W97cm x H97cm



G-Jar in Charcoal or Natural Small W40cm x H50cm Medium W50cm x H60cm Large W60cm x H70cm XLarge W70cm x H80cm



Kendang Small W34cm x H60cm Medium W34cm x H80cm Large W34cm x H100cm



Balls in Charcoal or Natural 30cm diameter 50cm diameter 70cm diameter

Glazed & Terracotta Products



Ancient Dimple Tidi Pots Small W33cm x H30cm Medium W44cm x H38cm Large W53cm x H48cm



Ancient Water Bowls Small W56cm x H26cm Medium W72cm x H36cm Large W92cm x H44cm



Ancient Classic Pots Small W44cm x H29cm Medium W59cm x H36cm Large W81cm x H50cm Ancient Low Bowls Small W30cm x H8cm Medium W42cm x H11cm Large W54cm x H14cm



Ancient Lotus Pots Medium W45cm x H43cm Large W81cm x H50cm

Glazed & Terracotta Products



Ancient Cinnamon Jar W72cm x H93cm



Ancient Atlantis Jar W81cm x H86cm



Ancient Pluto Jar W74cm x H93cm



Ancient Opium Jar W63cm x H74cm



Ancient Saffron Jar W53cm x H88cm



Ancient Ginger Jar W56cm x H113cm



Ancient Glazed Dimple Jar W77cm x H88cm

Lightweight Products



Bonnie Bowls in Black, White and Dark Concrete

Small W38cm x H17cm Medium W50cm x H22cm Large W62m x H27cm



Yarra Bowls in Black, White, Dark Concrete and Terracotta

Small W55cm x H25cm Medium W68cm x H33cm Large W86cm x H40cm



Evie Pots in Black, White and Grey

Small W40cm x H32cm Medium W62cm x H48cm Large W90cm x H64cm



West Pots in Black, White, Grey and Terracotta

X Small W30cm x H20cm Small W40cm x H30cm Medium W53cm x H40cm Large W76cm x H54cm



Classic Wok in Grey and White

Small W60cm x H22cm Medium W92cm x H25cm Large W122cm x H30cm X Large W152cm x H45cm



South Pot in Black and White

Small W38cm x H43cm Medium W56cm x H50cm Large W65 x H70cm

Lightweight Products



Cylinder Pots in Black, White and Dark Concrete

> X Small W20cm x H30cm Small W30cm x H40cm Medium W40cm x H60cm Large W50cm x H70cm X Large W60cm x H90cm



Egg Pot

Medium W50cm x H70cm

Large W75cm x H120cm



East Pots in Black, White and Grey

X Small W30cm x H38cm Small W30cm x H50cm Medium W43cm x H60cm Large W55cm x H80cm

North Pot in Black and White

Small W35cm x H58cm Medium W45cm x H75cm Large W55cm x H90cm





Kotak Pots in Black, White and Grey

Small W70cm x D30cm x H35cm Medium W90cm x D40cm x H45cm Large W110cm x D50cm x H55cm



Tulip Pots in Black, White, Sandstone and Grey

X Small W26cm x H26cm Small W33cm x H33cm Medium W44cm x H44cm Large W55cm x H55cm

Outdoor Furniture







Stone Bench

Small W120cm x D40cm x H45cm Medium W150cm x D40cm x H45cm Large W180cm x D40cm x H45cm Egg Chairs in White or Black

W80cm x D65cm x H60cm

Accessories

Small W6

Small W60cm x H20cm Medium W80cm x H30cm Large W100cm x H40cm

Fire Pits





Pond Max Light 3W



Mini Pond Max Light 1.8W



Flat Pond Max Light 1.8W

Waterproof lighting is a great addition to your feature that allows you to enjoy it at night ask us about your options today!



Pebbles 10kg Bag

Please check our website for full lighting and accessories range and pricing



240V Pumps - suitable for running cables short distances P900 L/ph (240V) P1100 L/ph (240V) P2400 L/ph (240V) P3500 L/ph (240V) P4000 L/ph (240V)



Low Voltage Pumps with Transformer - suitable for running cables distances longer than 2 metres or through garden bed/conduit P1100 L/ph (LV) P2400 L/ph (LV) P4000 L/ph (LV)

Staff name:



Melbourne Showroom:

195 - 97 Queens Parade, Clifton Hill, 3068 (03) 9486 8323

> info@waterfeaturesdirect.com.au www.waterfeaturesdirect.com.au